High School Board Presentation

Agenda

- 1. Enrollment & Attendance
- 2. ELPAC and Reclassification
- 3. CAASPP
- 4. NWEA
- 5. Discipline & Safety a. PBIS
- 6. Graduation
 - a Recognition
- 7. Events
 - Door Decorating & College and Career Day
 - b. Decision Day
 - c. Teacher and Staff Appreciation
 - d. Bullying Prevention Workshop
 - e. Green vs Gold
 - f Welcome to High School



Hello!

Introductions: Elsa Ochoa Elibes Linos Ruben Martinez

Enrollment & Attendance

April and May

"Eighty percent of success is showing up."

-Woody Allen

April Enrollment

	Grade Level Enrollment							
9th	10th	11th	12th	Total Enrollment				
48	48	60	46	202				

April

Los Angeles Leadership Academy High School

04/01/2022 to 04/29/2022 = 16 school days

Grade Level	Carry Fwd	Gain	Mult Gain	Loss	Ending	Actual Days	OffTrack	Days N/E	Days Absent	Days Attd	ADA	ADA %
9	48	0	0	0	48	768	0	0	79.00	689.00	43.06	89.71%
10	48	0	0	0	48	768	0	0	81.00	687.00	42.94	89.45%
11	60	1	0	0	61	976	0	12	87.00	877.00	54.81	90.98%
12	46	0	0	0	46	736	0	0	130.00	606.00	37.88	82.34%
Subtotal	202	1	0	0	203	3248	0	12	377.00	2859.00	178.69	88.35%
Grand Total	202	1	0	0	203	3248	0	12	377.00	2859.00	178.69	88.35%

May Enrollment

		Grade Level Enrollment						
_	9th	10th	11th	12th	Total Enrollment			
	50	48	61	45	204			

May

Los Angeles Leadership Academy High School

05/02/2022 to 05/31/2022 = 21 school days

Grade Level	Carry Fwd	Gain	Mult Gain	Loss	Ending	Actual Days	OffTrack	Days N/E	Days Absent	Days Attd	ADA	ADA %
9	48	2	0	0	50	1050	0	19	124.00	907.00	43.19	87.97%
10	48	0	0	0	48	1008	0	0	75.00	933.00	44.43	92.56%
11	61	0	0	0	61	1281	0	0	98.00	1183.00	56.33	92.35%
12	46	0	0	1	45	966	0	20	130.00	816.00	38.86	86.26%
Subtotal	203	2	0	1	204	4305	0	39	427.00	3839.00	182.81	89.99%
Grand Total	203	2	0	1	204	4305	0	39	427.00	3839.00	182.81	89.99%

Attendance PBIS

- Pizza for the grade with the highest ADA
- Ice cream sundaes and class certificate or the study hall with the highest ADA
- Cypress cheeseburgers, free dress pass, and certificate for students with perfect attendance



Positive Behavioral Interventions and Supports are tiered interventions and strategies aimed at achieving positive outcomes for students while decreasing misbehaviors.



ELPAC and RFEP

Results

Initial ELPAC Completion

- 3 students were eligible
- 3 students completed the Initial ELPAC
 - EL classification



95% ELPAC Completion

5

					107				
6/1/2022	2021-2022	Summative ELPAC	Summative ELPAC Grades 9-10 Listening Test	Los Angeles Leadership Academy	23	23	23	100.00%	100.00%
6/1/2022	2021-2022	Summative ELPAC	Summative ELPAC Grades 9-10 Reading Test	Los Angeles Leadership Academy	23	23	23	100.00%	100.00%
6/1/2022	2021-2022	Summative ELPAC	Summative ELPAC Grades 9-10 Speaking - Online Data Entry Test	Los Angeles Leadership Academy	23	23	23	100.00%	100.00%
6/1/2022	2021-2022	Summative ELPAC	Summative ELPAC Grades 9-10 Speaking Test	Los Angeles Leadership Academy	23	23	23	100.00%	100.00%
6/1/2022	2021-2022	Summative ELPAC	Summative ELPAC Grades 9-10 Writing Test	Los Angeles Leadership Academy	23	23	23	100.00%	100.00%
6/1/2022	2021-2022	Summative ELPAC	Summative ELPAC Grades 11-12 Listening Test	Los Angeles Leadership Academy	22	21	21	95.45%	95.45%
6/1/2022	2021-2022	Summative ELPAC	Summative ELPAC Grades 11-12 Reading Test	Los Angeles Leadership Academy	22	21	21	95.45%	95.45%
6/1/2022	2021-2022	Summative ELPAC	Summative ELPAC Grades 11-12 Speaking - Online Data Entry Test	Los Angeles Leadership Academy	22	21	21	95.45%	95.45%
6/1/2022	2021-2022	Summative ELPAC	Summative ELPAC Grades 11-12 Speaking Test	Los Angeles Leadership Academy	22	21	21	95.45%	95.45%
6/1/2022	2021-2022	Summative ELPAC	Summative ELPAC Grades 11-12 Writing Test	Los Angeles Leadership Academy	22	21	21	95.45%	95.45%

ন্দ্র

Summative ELPAC Data Analysis

Overall, we had 14 students score a 4 on the Summative ELPAC.

At this time, 4 students are eligible for reclassification status.

Successes:

- Testing during the full first half of day
- Mrs Johnson administering practice ELPAC and teaching literacy skills
- Schoolwide focus on SIOP strategies



Overall

	# Students	% Students
Level 4	14	35
Level 3	18	45
Level 2	6	15
Level 1	2	5
Improved 1 level	24	60
Improved 2 levels	3	7.5
Improved 3 levels	1	2.5
Total Improved	28	70
Sustained	10	25
Regressed	0	0

	# Students	% Students
Level 4	3	33.33
Level 3	4	44.44
Level 2	1	11.11
Level 1	1	11.11
Improved 1 level	4	44.44
Improved 2 levels	1	11.11
Total Improved	5	55.55
Sustained	3	33.33
Regressed	0	0

	# Students	% Students
Level 4	5	41.66
Level 3	6	50
Level 2	1	16.66
Level 1	0	0
Improved 1 level	9	75
Improved 2 levels	1	8.3
Total Improved	10	83.33
Sustained	2	16.66
Regressed	0	0


	# Students	% Students
Level 4	4	44.44
Level 3	3	33.33
Level 2	2	22.22
Level 1	0	0
Improved 1 level	6	50
Improved 2 levels	0	0
Improved 3 levels	1	11.11
Total Improved	7	77.77
Sustained	2	22.22
Regressed	0	0

	# Students	% Students
Level 4	2	20
Level 3	5	50
Level 2	2	20
Level 1	1	10
Improved 1 level	5	50
Improved 2 levels	1	10
Total Improved	6	60
Sustained	3	30
Regressed	0	0



CAASPP

Progress Towards 95% Completion



CAASPP Completion Status

- Out of 61 juniors, 6 students need to make up the English or Math sections
- CAST is scheduled for Tuesday, June 7th
- PBIS Incentive: Wednesday May 8, all juniors that have successfully completed the CAASPP, will be invited for movie day during classes.

JUNIORS, we are having MOVE BLUNCH

All juniors that complete the Math, English, and Science sections of CAASPP are invited on Friday, May 27, 8:15 am-12:07 pm!


OUR GOAL IS TO HAVE AT LEAST 95% OF OUR JUNIORS JOIN US!

95%



NWEA

Fall to Winter Analysis



Average of RIT Score Co	olumn Labels 💌				
Row Labels 🗾	9	10	11	12 Gran	d Total
© Growth: Language 2-12 CA 2010	208	216	215	214	214
Fall 2021-2022	212	216	214	214	214
Winter 2021-2022	204	215	216	215	213
Growth: Math 6+ CA 2010	212	223	221	221	219
Fall 2021-2022	213	222	220	219	219
Winter 2021-2022	211	223	222	226	220
Growth: Reading 6+ CA 2010 V3	210	217	216	213	214
Fall 2021-2022	212	217	216	214	215
Winter 2021-2022	209	216	217	212	214
Grand Total	210	218	217	216	216

Discipline & Safety

LALA HS

Discipline & Safety

• April- May 5 suspensions

- PBIS Efforts
- Security guard 7:15am-4:15pm
- Earthquake, Code Yellow, Code Red, and Fire Drills
- Emergency backpacks updated with food for 3 days



Graduation

Class of 2022

A-G Graduation Data:

April 2022

A-G Graduation Rate: 65%

(Increased from 49% in January to 65%).

<u>June 2022</u>

A-G Graduation Rate: 78%

(Increased from 65% in April to 78%).



College Acceptances



Class of 2022:

- UC Total Acceptance: 15
- CSU Total Acceptance: 45
- Privates Total Acceptance: 19
- Community College: 16

Recognition Awards




Honor Roll Mandala Awards Photo Competition Awards






Events

April & May




















Senior College Decision Day






The Class of 2022

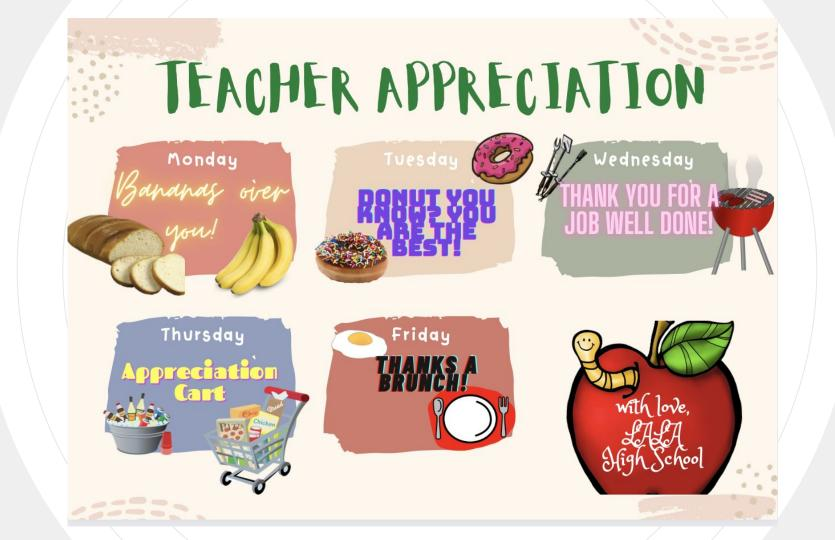
Has Committed To The Colleges Below:



Wesleyan University: Tran, Diana University of La Verne: Arreola, Stephany UC Merced: Macias, Steven Vera, David UCLA: Fernandez, Dustin UC San Diego: Barahona, Fatima Rivas, Sophia UC Riverside: **Duong Tony** Cal Sate LA: Alfaro, Juan Blackman, Allen Chavez, Wendy Channel Islands: Betancourt, Ryan **Cal Poly Pomona:** Castellanos, Charlene ELAC: Arroyo, Enrique Lopez, Bryan Macias, Aracely Rojas, Mileidy

















Teacher Appreciation Jars









Administrative Professionals' Day



Bullying Prevention Workshop

According to LALA's Bullying Policy:

Bullying is defined as any severe or pervasive physical or verbal act or action, including communications made in writing or electronically. Bullying includes one or more acts committed by a student or group of students that may constitute as sexual harassment, hate violence, or creates an intimidating and/or hostile educational environment, directed toward one or more students that has or can be reasonably predicted to have the effect of one or more of the following:

- Placing a student in fear of harm to person or property.
- 2. Causing a detrimental effect on his or her physical or mental health.
- 3. Causing an interference with his or her academic performance.
- 4. Causing an interference with his or her ability to participate in or benefit from the services, activities, or privileges provided by LALA.

Cyberbullying is an electronic act that includes the transmission of harassing communication, direct threats, or other harmful texts, sounds, or images on the Internet, social media, or other technologies using a telephone, computer, or any wireless communication device. Cyberbullying also includes breaking into another person's electronic account and assuming that person's identity in order to damage that person's reputation.



Green vs Gold


LALA HS's monthly assembly provides an opportunity to celebrate teachers, students, and staff. Student leadership plans games for the school community to continue building a positive school culture.











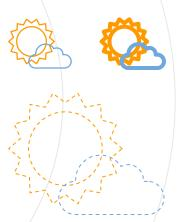
SlidesCarnival icons are editable shapes.

This means that you can:


- Resize them without losing quality.
- Change line color, width and style.

Isn't that nice? :)

Examples:



Diagrams and infographics



You can also use any emoji as an icon! And of course it resizes without losing quality. How? Follow Google instructions https://twitter.com/googledocs/status/730087240156643328





Free templates for all your presentation needs

For PowerPoint and Google Slides

100% free for personal or commercial use

2

Ready to use, professional and customizable Blow your audience away with attractive visuals