LALPA BOARD REPORT

September 24, 2020 4:30 pm

Nereida Lopez, Principal



ENROLLMENT



TK/Kinder= 48

1st Grade= 52

2nd Grade= 48

3rd Grade= 62

4th Grade= 52


5th Grade= 61

ETK= 18





We had PERFECT ATTENDANCE during math today № 🟅 🤐 that was awesome! Keep it up guys!! 👍



ATTENDANCE

a. Per CDE guidelines, average daily participation and engagement: **94.05%** - students who log in at least one session per day and/or complete asynchronous assignments

c. English Learners Attendance: TK-5TH

GRADE: AUGUST 17-SEPTEMBER 24th=

94.6% Daily participation and

engagement

Grade Level	ADA	ADA %
-1	2.96	98.61%
0	43.79	90.14%
SubTotal	46.75	90.63%
1	49	93.11%
2	45.21	93.45%
3	57.67	94.47%
SubTotal	151.88	93.73%
4	50.04	96.23%
5	59.17	95.95%
SubTotal	109.21	96.08%
Grand Total	307.83	94.05%

Los Angeles Leadership Primary Academy	14							
Run Date/Time: 9/24/20 2:56 PM								
08/17/2020 to 09/18/2020 = 24 days								

Grade Level	Carry Fwd	Gain	Loss	Ending	Actual Days	OffTrack	Days N/E	Days Ineligible	Days Absent	Days Attd	ADA	ADA %
-1	0	3	0	3	72	0	0	0	1.00	71.00	2.96	98.61%
0	0	49	2	47	1176	0	10	0	115.00	1051.00	43.79	90.14%
SubTotal	0	52	2	50	1248	0	10	0	116.00	1122.00	46.75	90.63%
1	0	53	1	52	1272	0	9	0	87.00	1176.00	49.00	93.11%
2	0	50	2	48	1200	0	39	0	76.00	1085.00	45.21	93.45%
3	0	62	1	61	1488	0	23	0	81.00	1384.00	57.67	94.47%
SubTotal	0	165	4	161	3960	0	71	0	244.00	3645.00	151.88	93.73%
4	0	52	0	52	1248	0	0	0	47.00	1201.00	50.04	96.23%
5	0	63	2	61	1512	0	32	0	60.00	1420.00	59.17	95.95%
SubTotal	0	115	2	113	2760	0	32	0	107.00	2621.00	109.21	96.08%
Grand Total	0	332	8	324	7968	0	113	0	467.00	7388.00	307.83	94.05%

Attendance

Average meeting attendance: 89%Attendance percentage is taken from the average of all core sessions (ELA, SLA, Math)

	LALPA AVER	AGE WEEKLY A	TTENDANCE B	Y CLASS & GRA	DE LEVEL	
		69-below	70-79	80-89	90-94	Met target (95+)
Grade	Teacher	Aug. 17-20	Aug. 24- 28	Aug. 31-Sept. 4	Sept. 7-11	Sept. 14-18
ETK/TK	Manzano	97%	97%	96%	96.70%	95%
TK/K	Magallon	95%	92%	87%	92%	94%
K	Valencia	70%	76%	70%	73%	80%
ETH	K-K GRADE LEVEL AVG.	87%	88%	84%	87.00%	91%
1st	Arriaga	87%	90%	90%	91%	87%
1st	Gonzalez	89%	92%	96%	95%	96%
	1st GRADE LEVEL AVG.	88%	91%	93%	93%	91%
2nd	Garcia	74%	78%	90%	91%	91%
2nd	Rodriguez	77%	87%	90%	93%	92%
2	2nd GRADE LEVEL AVG.	76%	83%	90%	92%	92%
3rd	Hernandez	92%	91%	93%	92%	91%
3rd	Lazcano	91%	96%	96%	95.00%	97%
3rd	Perez	68%	79%	88%	80%	85%
;	3rd GRADE LEVEL AVG.	84%	89%	92%	89.00%	91%
4th	Berganza	86%	91%	92%	93%	95%
4th	Harrison	85%	86%	90%	85%	93%
	4th GRADE LEVEL AVG.	86%	89%	91%	89%	94%
5th	Betancourt	84%	91%	91%	89%	91%
5th	Castellanos	89%	86%	85%	86%	89%
5th	Eufragio	96%	95%	92%	89%	88%
	5th GRADE LEVEL AVG.	90%	91%	89%	88%	89%
SCHOOL-	-WIDE AVERAGE	85%	89%	90%	90%	91%

Attendance Action Plan

Action Plan:

- Reassigned responsibilities to classified staff member to focus on attendance calls and tracking.
- Technology support hotline
- Principal and Student Support Teacher on campus daily

Incentives:

incentives during zoom sessions

Communication

- online to parents (Class Dojo app)
- Coffee with the Principal
- Individual Calls
- Weekly updates to teachers; teachers creating their own plan to improve class attendance

ACADEMIC ACHIEVEMENT

- a. STAR Reading Assessments- Fall Testing Window
- i. Grades TK-1st take the

os Angolos I padorchin Drimary Acadomy

School

Summary

Early Literacy STAR (Eng. & Span.)

	Star Early	Star Early Literacy Spanish				
	PR Proficiency - At/Above: 50	PR Proficiency - Below: 50	PR Proficiency - At/Above: 50	PR Proficiency - Below: 50		
Teacher	2020 - 2021	2020 - 2021	2020 - 2021	2020 - 2021		
Arriaga, Miguel	14	13	13	14		
Gonzalez, Nohemi	13	12	9	15		
Magallon, Adriana	14	6	12	8		
Manzano, Laura	4	6	5	3		
Valencia, Alexandrya	14	3	12	4		

51

STAR Early Literacy Assessment English											
	Students	Above 50th	Under 50th								
	tested	Percentile	Percentile								
Kinder	47	47 68% 32%									
1st Grade	52	52%	48%								
STA	AR Early Lite	eracy Assessment	Spanish								
	Students	Above 50th	Under 50th								
	tested	Percentile	Percentile								
Kinder	44	66%	34%								
1st Grade	51	43%	57%								

ACADEMIC ACHIEVEMENT

STAR PROCIENCY REPORT (aligned to CAASPP)

ii. Grades 2nd-5th take the STAR Reading

School Los Angeles Leadership Primary Academy										
		Less than	Proficient		Proficient					
	Le	vel 1	Level 2		Level 3		Level 4			
Grade	Total	%	Total	%	Total	96	Total	%		
Grade 2	22	50%	10	23%	3	7%	9	20%		
Grade 3	29	49%	15	25%	10	17%	5	8%		
Grade 4	31	60%	7	13%	7	13%	7	13%		
Grade 5	37	60%	15	24%	9	15%	1	2%		
Grade 6	-	-	-	-	-	-	-	-		
All Students Summary	119	55%	47	22%	29	13%	22	10%		
All Students Summary	119	55%	47	22%	29	13%	22	1		

- STUDENTS IN GRADES 2-5 ARE FAMILIAR WITH TEST FORMAT
- TESTED OVER 90% OF STUDENTS
- PARENTS WERE KEY FOR GRADES K-2ND
- WORKING PARENTS COULD NOT SUPPORT STUDENTS UNTIL LATE EVENING
- HOUSE VISITS WERE REQUIRED
- TESTING TK AND KINDER STUDENTS WAS VERY CHALLENGING TO SUPPORT AND SUPERVISE THE TEST

Successes and Challenges of remote testing

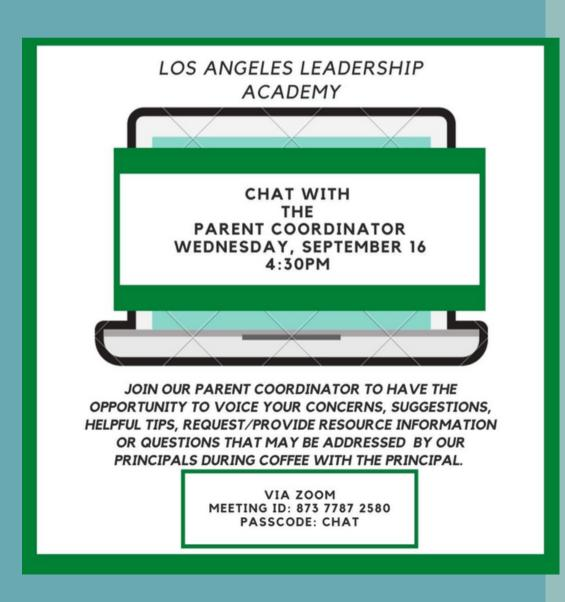
English Learner: ELPAC & Reclassification

- Spring 2020 ELPAC Partially completed
 - As per CDE guidance, currently testing onsite (select students only)
- Initial Assessments:
 - 45 day extension (Senate Bill 820)
- To date: 13 reclassifications for 19-20 school year

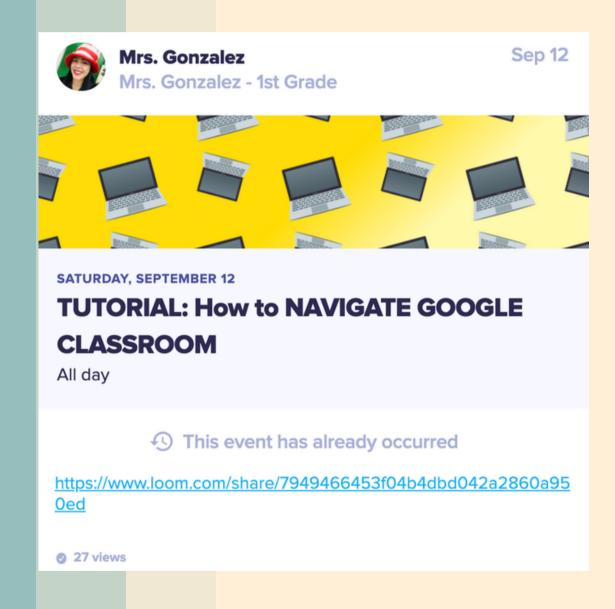
Professional Development

- a. PBIS Training Year 1: Principal, Student Support Teacher, Art Teacher, Learning Center Teacher, 3 Classroom Teachers, Parent Coordinator
- b. Learning While Leading Professional Development: Instructional team of 5 teachers and administrator to review English Learner Achievement and create plan of improvement
- c. Bureau of Educational Research- Google Classroom & Online Tools
- d. Simple K-12- Platform to individualize webinar trainings

Parent Engagement



- a. "Chat with the Parent Coordinator"
- b. Teacher-created tutorials for parents
- c. Teachers conference with parents after hours





EVENTS, CELEBRATIONS, SCHOOL CULTURE

Great Public Schools
Now Grant- \$25,000



Social-Emotional Learning in P.E. Class

Back-to-School Orientations 1st Week of School





EVENTS, CELEBRATIONS, SCHOOL CULTURE



Perfect Attendance Rewards



Volunteer Reading
Program & Lincoln
Heights Public Library
Partnership

COVID-19 ANTI-BODY TEST A family study about Covid-19 - sometimes called "coronavirus." The Covid-19 antibody test tells us if you've been infected with Covid-19 in the past. Our goal: learn how many of our children and families were infected. Confidential Cost: FREE Results in 5-7 Noninvasive business days • Takes 10 minutes Who can get When? TBD tested? Where? Los Angeles ALL children in Leadership Academy household and ONE adult How?

COVID-19 Antibody Testing